

Centralized Accounting and Payroll/Personnel System

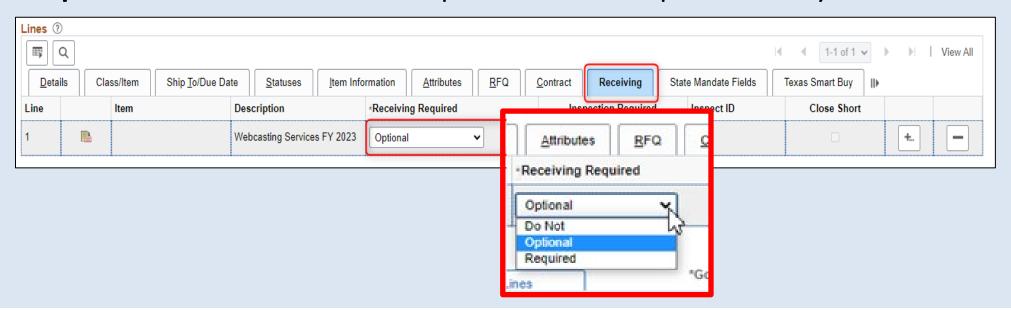
PO Receiving Indicator Options

Sept. 29, 2022

Receiving Indicator

The **Receiving** indicator is found at the line level of the purchase order (PO). There are three receiving options:

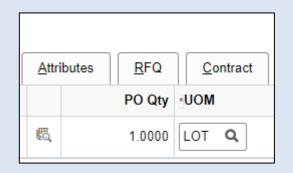
- **Do Not** Receipt will not be entered for PO Line.
- Optional Receipt can be entered for PO Line, but not required for payment processing.
- Required PO must have a receipt in order to be processed by a voucher.

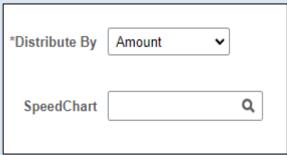


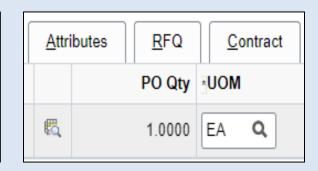
Receiving Indicators and UOM/Distribute By

The receiving indicator is designed to be based on a quantity. Some *Units of Measure* (UOM) are based on *Amount* (i.e., Lot vs EA). If *Receiving* is set to **Required**, the *UOM* and *Distribute By* indicator (found at the distribution level) must be set to the correct configuration for agency purposes.

UOM/Distribute By	Functionality
LOT/Amount	Quantity of 1, can be received multiple times.
Each/Quantity	PO can be received up to the amount of quantity set on the PO.





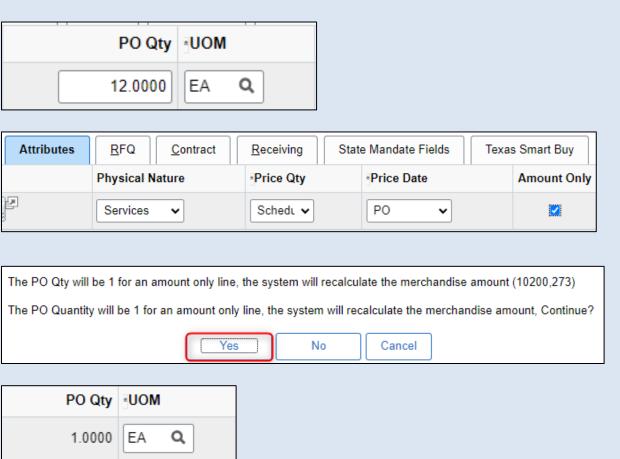




Attribute – Amount Only

Amount Only Attribute is used much like an UOM of LOT and a distribution style of Amount. Even if the UOM EACH (EA) is being used.

- Quantity of 12 with a UOM of EA.
- Change Attribute to Amount Only.
- The "The PO Quantity will be 1 for an amount only line, the system will recalculate the merchandise amount (10200,273); Continue?" warning message appears. The user selects
 Yes to proceed.
- Quantity is Changed.





Thank You!

Presented by CAPPS Production Support

For questions or suggestions on future User Group topics, contact CAPPS.CGC.ba@cpa.texas.gov